HIV Situation in Hanoi Period 2011-2015

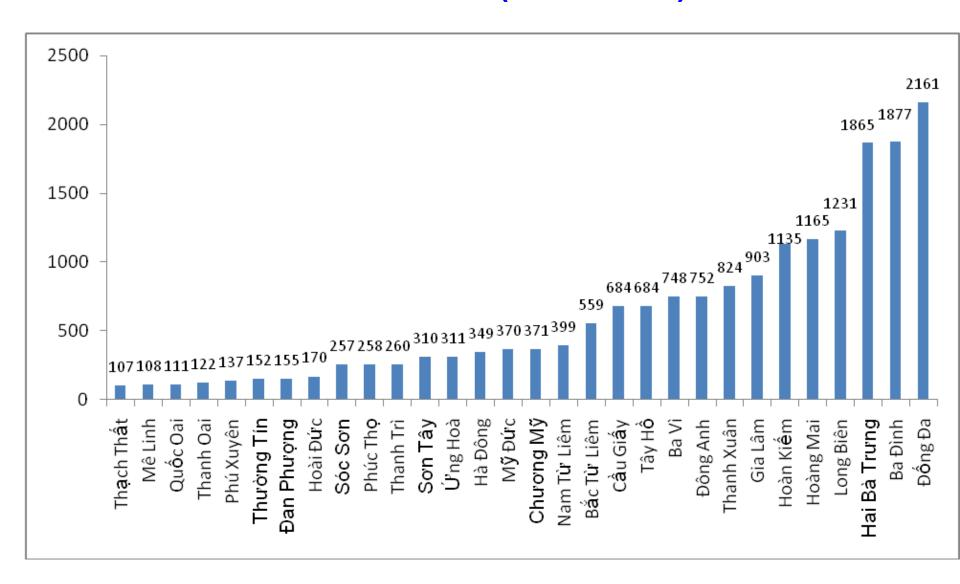
Background

- Hanoi, the capital and central of cultural and political center, is adjacent to with 9 provinces and 30 districts/counties/towns
- An estimated of 18.580 PWID (14.416 registered), 3.898 CSW, 1.877 MSM
- Total of 28 OPC in 16 districts, 18 VCT centers in 14 districts, 17 MMT in 16 districts, 29 PMTCT in 24 districts, 34 HIV/TB centers in 30 districts.

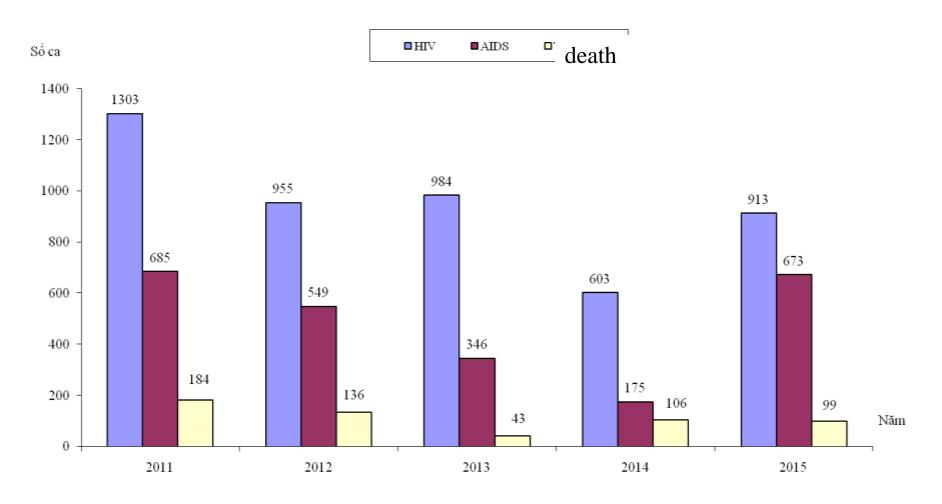
Overview of HIV/AIDS epidemic

- HIV/AIDS/deaths till 2015 :
- ✓ Alive cumulative HIV/AIDS cases: 18.535
- ✓ Cumulative deaths: 4.523
- ✓ Cumulative HIV cases: 23.088
- New identified HIV/AIDS/deaths 2011-2015
- ✓ HIV: 4.758
- ✓ Deaths due to AIDS: 568

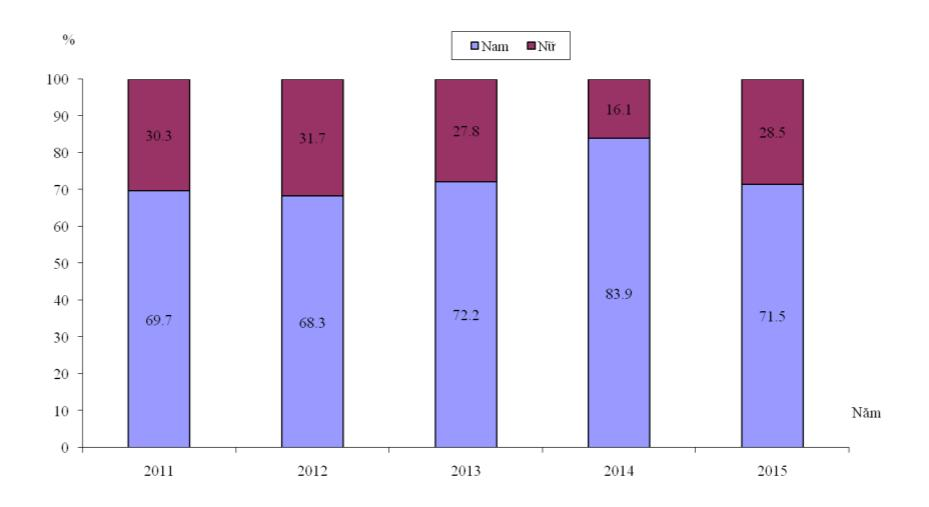
Distribution of alive HIV cases by district/sub-district and commune (31/12/2015)



New identified HIV/AIDS cases, and deaths during 2011 - 2015



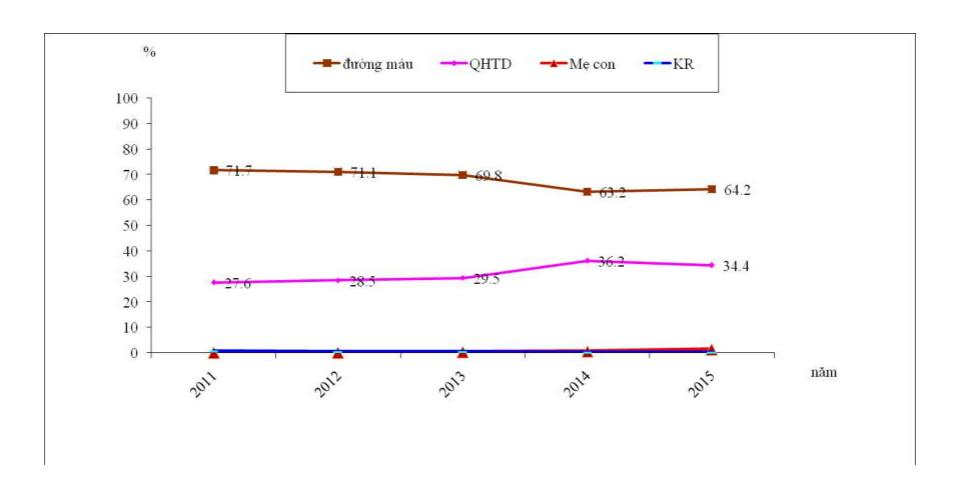
Distribution by gender 2011- 2015



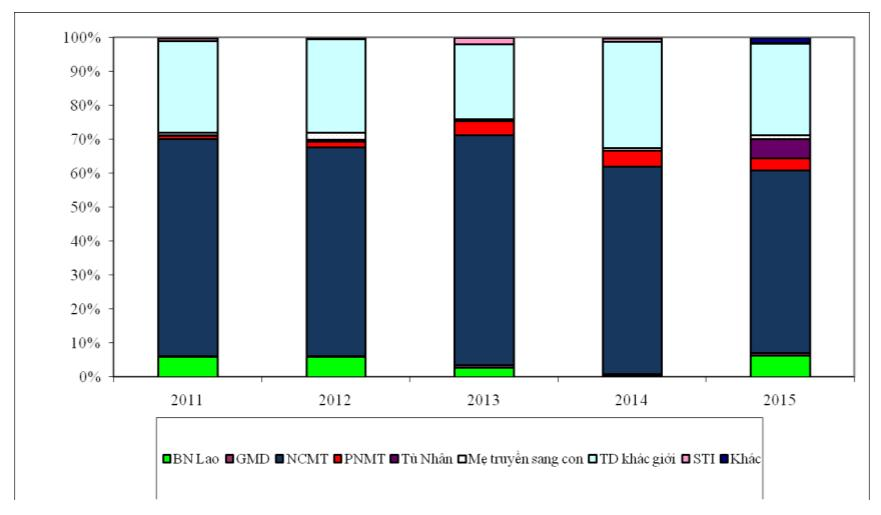
Distribution by age 2011 - 2015



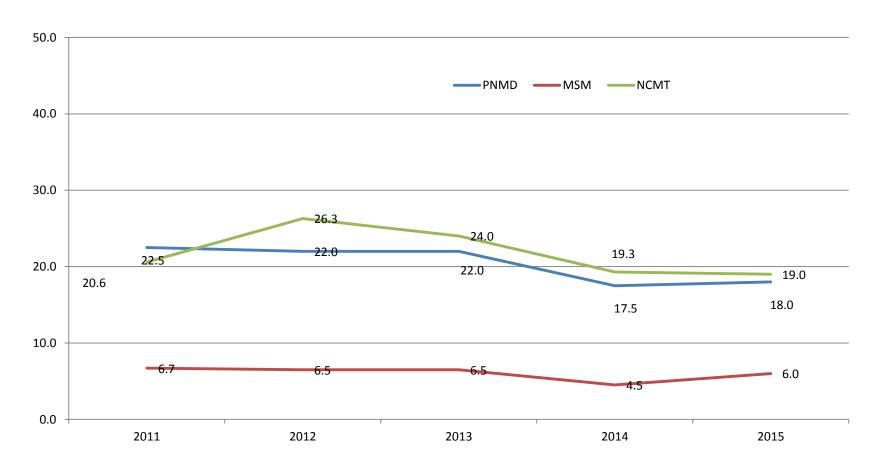
Distribution by mode of transmission 2011 - 2015



Distribution by the key populations 2011 - 2015



HIV prevalence in PWID, CSW, MSM 2011 – 2015



Conclusion in HIV situation in Hanoi (1)

- ➤ Hanoi has the concentrated HIV/AIDS epidemic (phase II), the group at the highest risk is PWID, following by CSW and MSM.
- Focus of cases is in urban districts, led by Dong Da District, (11,7%), then Ba Dinh (10,1%), and Hai Ba Trung (10,1%).

Conclusion in HIV situation in Hanoi (2)

- ➤ Age at highest risk is 25-49 (84,6%).
- ➤ Mode of blood transmission seems reducing (71.7%, 2011 then 64,2% 2015), while increase in sexual transmission (27,6% năm 2011 to 34,4% năm 2015)

Thank you!