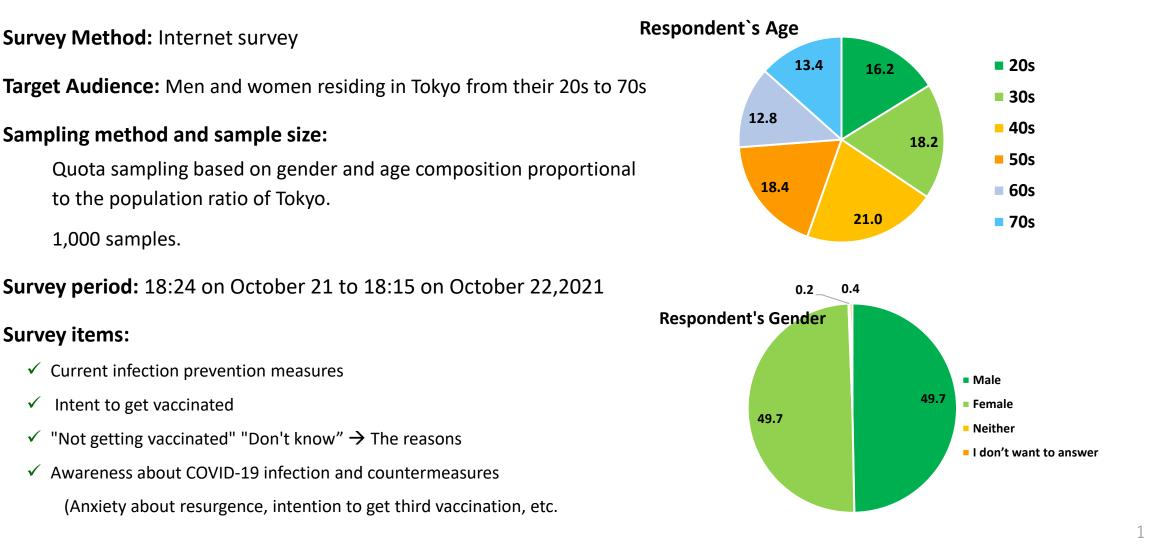
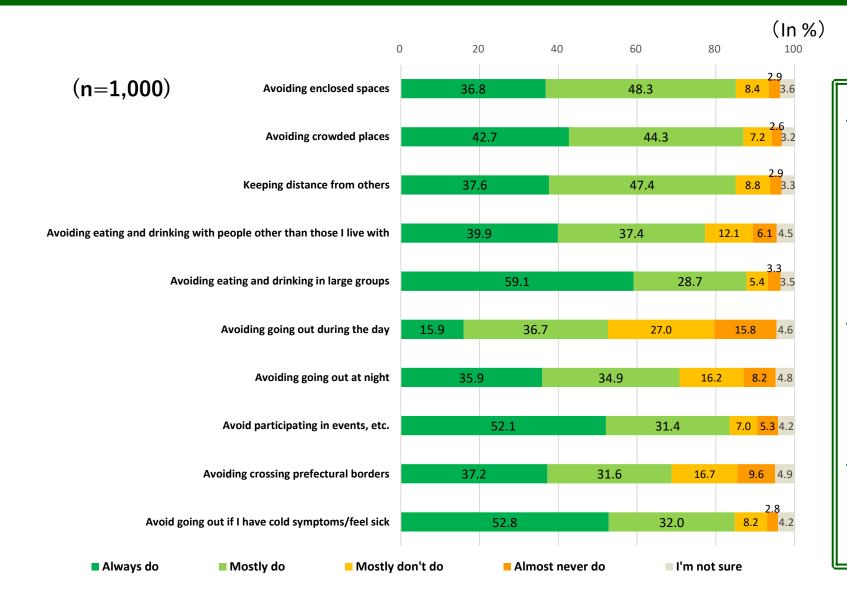
# Results of the Tokyo-iCDC Risk Communication Team's Survey on Residents

Separate Document

### November 5, 2021



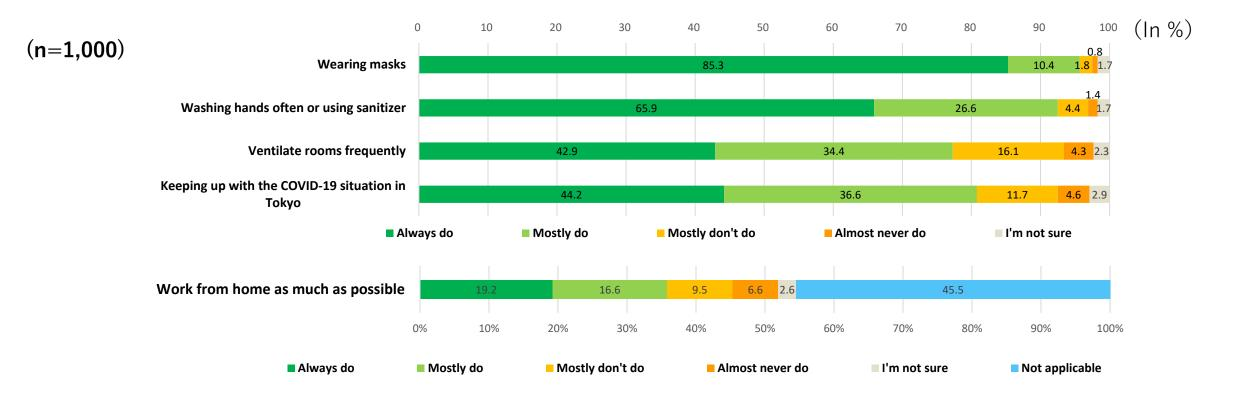
# Q1 Please select the COVID-19 countermeasures you are currently using.



For items such as "avoiding crowded places," "avoiding eating and drinking in large groups," "avoiding participating in events," and "avoiding going out when feeling sick," over 80% of respondents have answered that they are "always" or "mostly" careful. A survey was also conducted in July, and the percentage of respondents being careful about these items remains about the same as it was then.

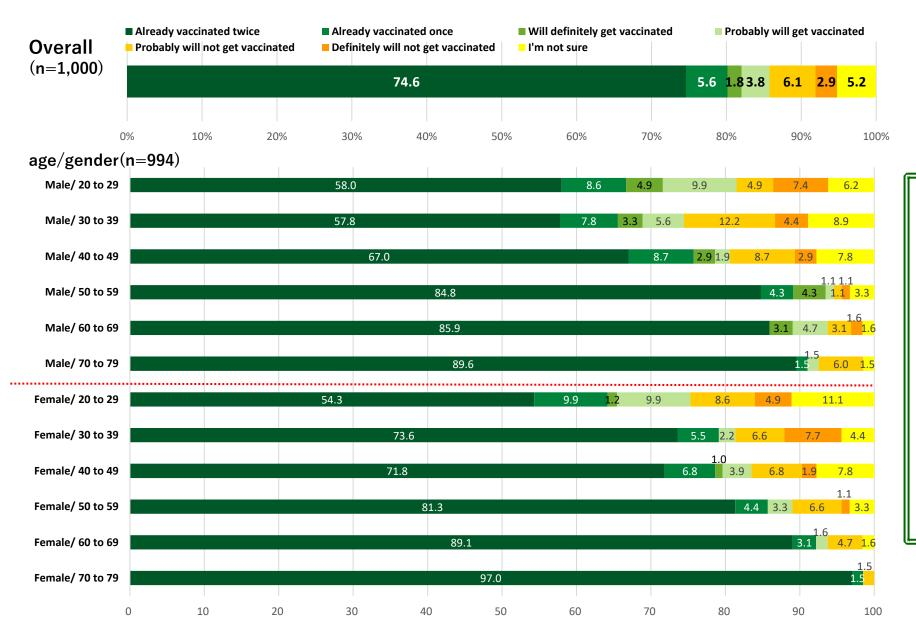
- For "avoiding going out during the day," "avoiding going out at night," and "avoiding crossing prefectural borders," the percentage being careful was between 50% and 70%. Compared to the July survey, there has been a slight decrease of about 5-10%.
- These results show that even after the state of emergency has been lifted, many residents continue to follow infection prevention measures overall.

## Q1 Please select the COVID-19 countermeasures you are currently using.



- Over 90% of respondents reported being "always" or "mostly" careful with mask-wearing and hand hygiene, while nearly 80% said the same for frequent ventilation. These percentages are about the same as those from the July survey, indicating that many people continue to follow these basic infection prevention measures.
- Regarding telework, among those applicable (excluding those who "do not apply" because they are in jobs where telework is not possible or are currently not working), about 35% say they "always," do it. Including those who answered "mostly," the total comes to about 60%. These values are almost the same as those from the July survey.

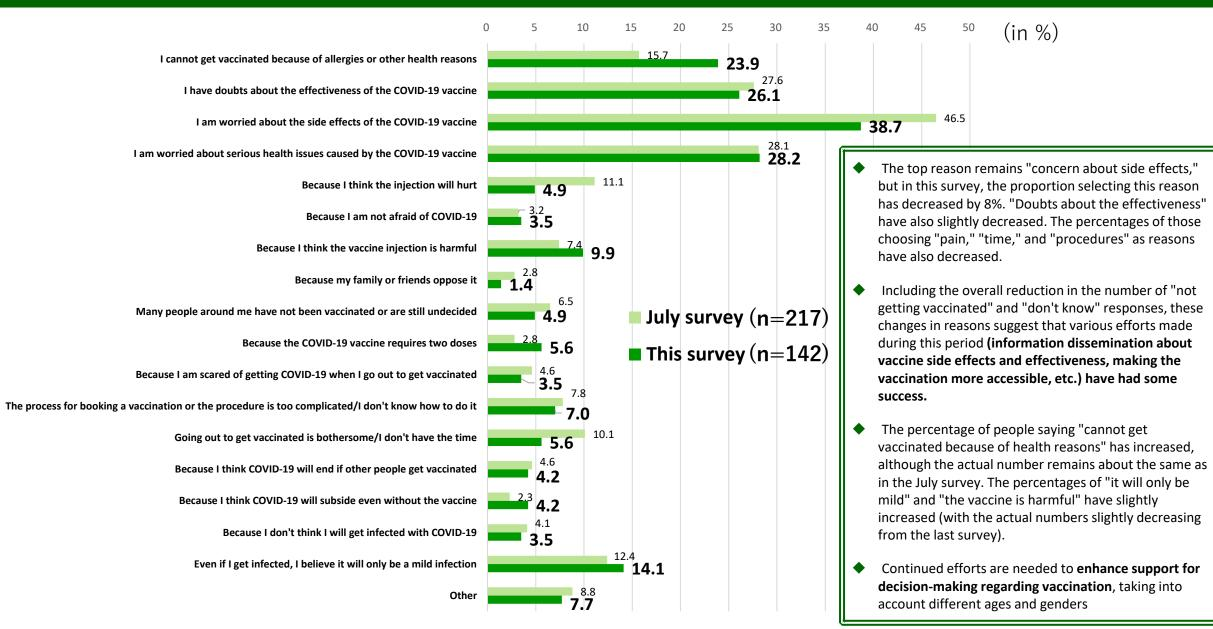
#### Q2 Do you plan to get vaccinated against COVID-19? Please select the option that applies.



- Overall, compared to the July survey, the total of responses indicating experience with vaccination and willingness to get vaccinated has increased (78.3% in July → 85.8% now), and the total of "not getting vaccinated" and "don't know" has decreased (from 21.7% → 14.2%).
- Vaccination has progressed across all age groups, as has the willingness to get vaccinated has increased. In the 20s and 30s age groups, the decrease in "don't know" and "probably will not/definitely will not get vaccinated" since July is particularly significant.
- In the 50s, 60s, and 70s age groups, nearly 90% or more of both men and women have either been vaccinated or are willing to be vaccinated

#### Q2a COVID-19 vaccine: "not getting vaccinated" and "don't know" $\rightarrow$ Why?(All generations)

#### (Select all that apply)



5

## Q3 Please select one item that applies to your feelings regarding COVID-19.

(n=1,000)	0 1	.0 2	0 3	0 4	40	50 6	60 70	80	90 10
I don't think I'll catch COVID-19		18.8		24	1.9		22.6	2	.5.8
Even if I get infected, I believe it will only be a mild infection	8.5	23	.3		23.4		18.7	2	6.1
I feel anxious about the possibility of COVID-19 infection rebounding		31.6				39.8		15.8	<mark>4.9</mark> 7.9
I am concerned that diverting healthcare personnel and hospital beds to COVID-19 treatment could impact normal medical services, delaying the start of treatment for other illnesses and injuries such as cancer and heart attacks		38.	2			38.2	2	11.5	3.9 8.2
I intend to continue wearing masks for a while longer				68.4				20.3	1.9 5 4.4
I intend to avoid poorly ventilated areas for a while longer			49.4				34.3		<mark>8.5 3.2</mark> 4.6
ntend to refrain from eating and drinking in large groups for a while longer			53.6				30.2		<mark>7.6 <mark>4.2</mark>4.4</mark>
I plan to stock up on food and other necessities in case I need to isolate or recuperate at home	19	).4		32.1			30.6	9	<mark>).6</mark> 8.3
facilitate the full resumption of socio-economic activities, as many people as possible should get vaccinated		4:	1.6			30.4		12.8	<mark>4.8</mark> 10.4
If given the chance, I intend to get the third dose of the vaccine		40	).6			23.7	12.5	5 9.7	13.5
True Somew	/hat true	Not	really t	rue for n	ne I	Doesn't	apply to m	e l'm	not sure

#### 6

The responses indicating "I won't get infected" and "It will only be mild" account

Over 70% of people feel anxious about a resurgence and are concerned about the impact on regular medical services.

The proportion of respondents who plan to

drinking/dining in large groups for a while longer ranges from 80% to nearly 90%. This shows that many residents plan to continue basic infection prevention measures moving

Regarding vaccines, 70% of respondents believe that others should also get vaccinated

economic activities. Furthermore, about 60%

are willing to receive their third dose, with the intention to vaccinate increasing with

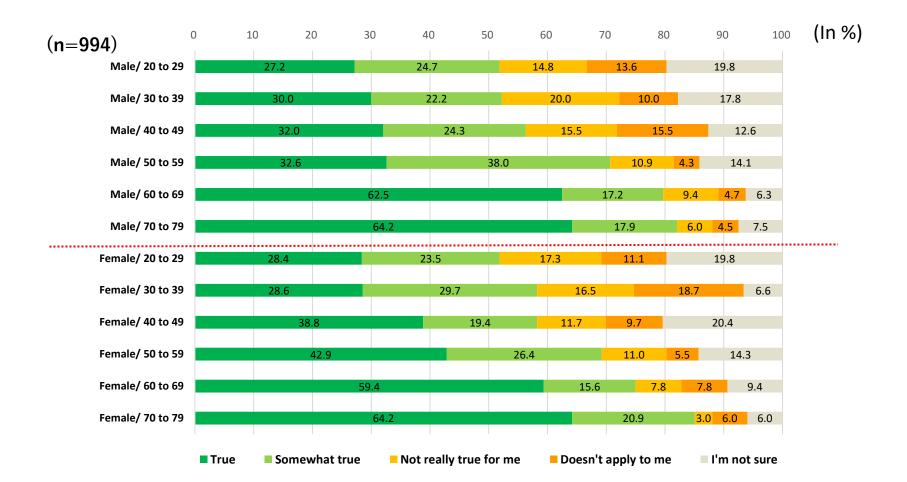
to facilitate the resumption of socio-

continue wearing masks, ensuring ventilation, and refraining from

for around 30%.

forward.

### Q3 Please select one item that applies to your feelings regarding COVID-19.



#### Relationship between age/gender and "If given the chance, I intend to get the third dose of the vaccine"