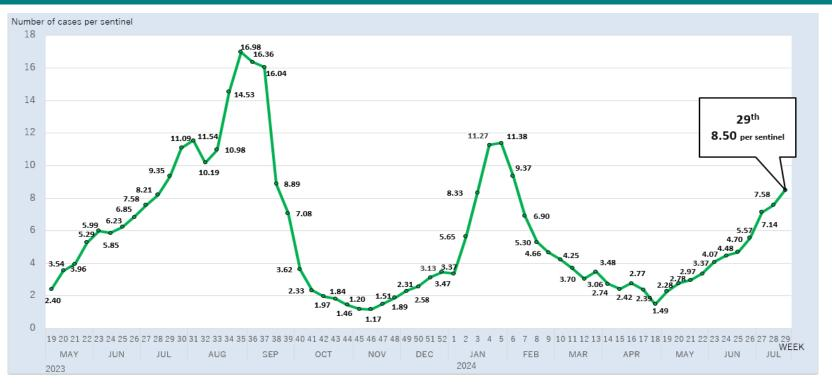
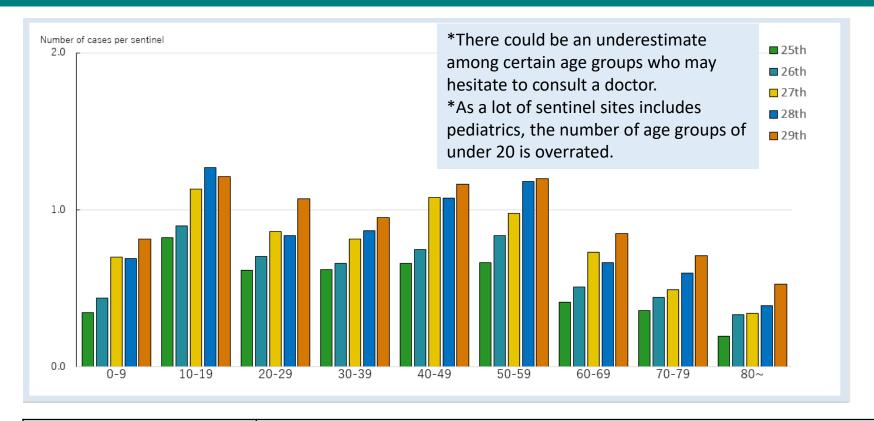
Number of cases per sentinel



Week(period)	Sentinels having reported	Number of cases	Number of cases per sentinel		
26th,2024 (Jun.24-30)	419	2,334	5.57		
27th,2024 (Jul.1-7)	419	2,990	7.14		
28th,2024 (Jul.8-14)	419	3,175	7.58		
29th,2024 (Jul.15-21)	419	3,563	8.50		

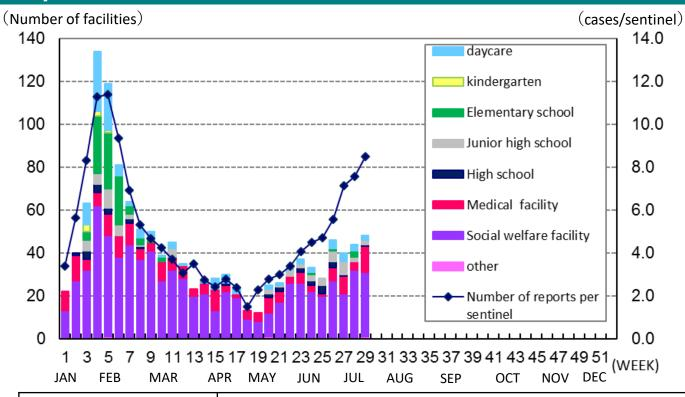
^{*}In order to locally monitor the occurrence of the COVID-19, <u>419 medical facilities</u> have been selected as patient sentinel sites in Tokyo. (Nationwide: approx. 5,000 sites)

Number of cases by age group



Week(period)	Age Group								
meen(periou)	0-9	10-19	20-29	30-39	40-49	50-59	60-69	70-79	80~
26th,2024 (Jun.24-30)	184	376	296	276	314	350	213	185	140
27th,2024 (Jul.1-7)	293	475	362	341	453	410	306	207	143
28th,2024 (Jul.8-14)	290	533	351	363	450	496	279	250	163
29th,2024 (Jul.15-21)	342	508	449	399	488	503	356	297	221

Number of outbreaks by facility



	Facility									
Week(period)	daycare	Kinder- garten	Elementary school	Junior high school	High school	Medical facility	Social welfare facility	other		
26th,2024 (Jun.24-30)	4		1	5	3	6	27			
27th,2024 (Jul.1-7)	4			6	1	8	21			
28th,2024 (Jul.8-14)	3		3	2		4	32			
29th,2024 (Jul.15-21)	2			2	1	12	30	1		

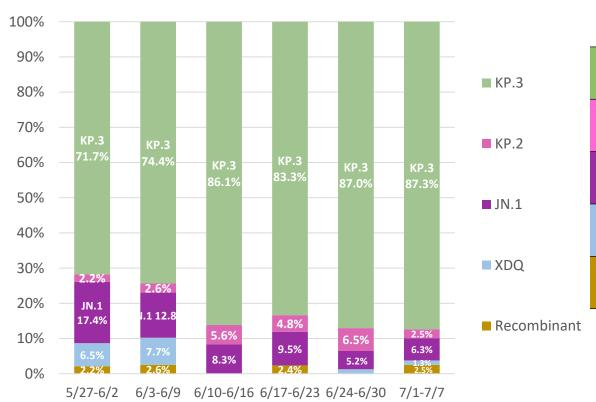
Number of hospitalization per sentinel



Week(period)	Sentinels having reported	Number of hospitalization	Number of hospitalization per sentinel		
26th,2024 (Jun.24-30)	25	140	5.60		
27th,2024 (Jul.1-7)	25	161	6.44		
28th,2024 (Jul.8-14)	25	208	8.32		
29th,2024 (Jul.15-21)	25	201	8.04		

^{*}In order to locally monitor the situation of the COVID-19 related hospitalization, **25 medical facilities (mainly Internal Medicine)** have been selected as sentinel sites in Tokyo. (Nationwide: approx. 500 sites)

Variant proportions based on reported genomic sequencing results



	6/10- 6/16	6/17- 6/23	6/24- 6/30	7/1- 7/7
KP.3	84.4% (27)	81.1% (30)	87.0% (67)	87.3% (69)
KP.2	6.3% (2)	5.4% (2)	6.5% (5)	2.5% (2)
JN.1	9.4% (3)	10.8% (4)	5.2% (4)	6.3% (5)
XDQ	0.0%	0.0%	1.3% (1)	1.3% (1)
Recombinant	0.0%	2.7% (1)	0.0%	2.5% (2)

*(number of reports)

^{*}Based on reported data in 6 weeks. Possibly updated by additional reports.

^{*}As for JN.1, KP.2 and KP.3, each number is recorded separately.